

Qatar Monthly Monitor
June 2019

Highlights

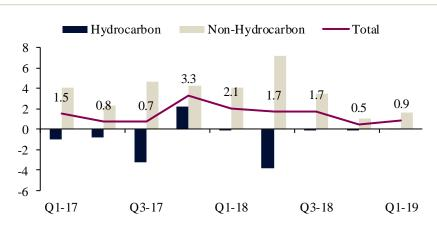
- Real GDP growth was 0.9% y/y in Q1 2019
- Non-hydrocarbon GDP growth was 1.6% y/y in Q1 2019
- The current account balance surplus was USD 2.0 Bn in Q1 2019
- QCB foreign exchange (FX) reserves rose to reach USD 52.7 Bn in May



Economic Activity

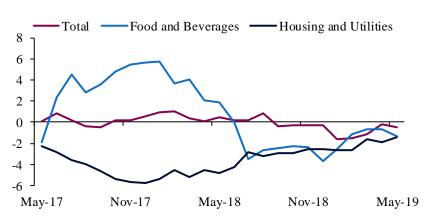
Real GDP growth was 0.9% y/y in Q1 2019

(% year on year)



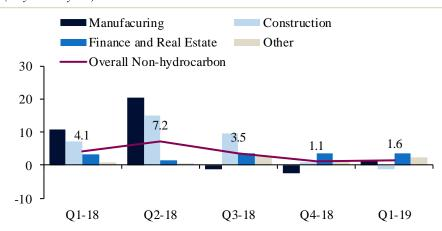
CPI inflation was at -0.5% y/y in May

(% year on year)



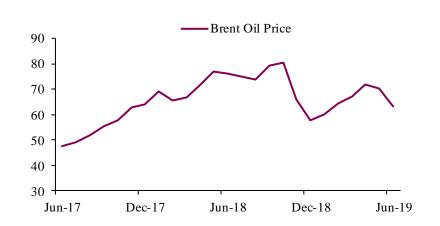
Non-hydrocarbon GDP growth was 1.6% y/y in Q1 2019

(% year on year)



Brent crude prices declined to average USD 63.0/b in June

(USD/b)

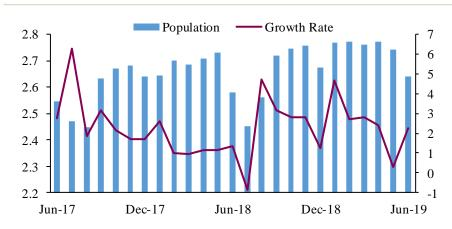




Economic Activity

Qatar's population increased 2.2% y/y to stand at 2.64 Mn in June

(Mn, population left axis; % year on year, right axis)



The real estate price index is up 1.0% y/y

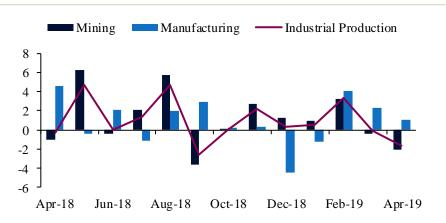
(Index, left axis; % year on year, right axis)



*****QNB

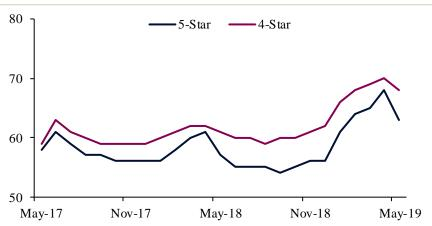
Manufacturing production grew 1.1% y/y in April

(% year on year)



5-star and 4-star hotel occupancy rates declined to 63% and 68% respectively in May

(%, occupancy rate)

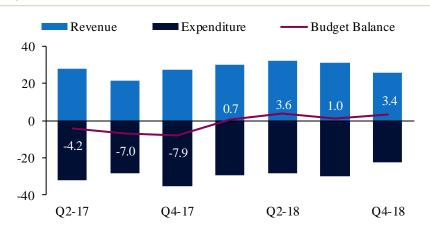


4

Fiscal and External Balances

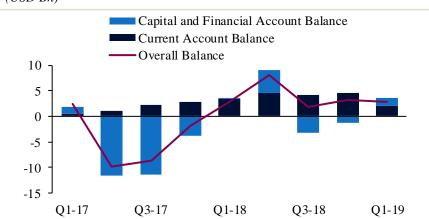
The fiscal account surplus widened to 3.4% of GDP in Q4 2018

(% of GDP)



The current account balance surplus was USD 2.0 Bn in Q1 2019

(USD Bn)

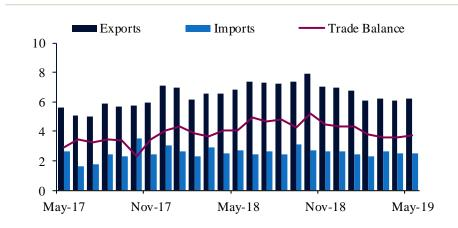


***** QNB

* International Reserves and Other Foreign Currency Liquidity Sources: Haver Analytics, PSA, QCB, International Institute of Finance, QNB analysis

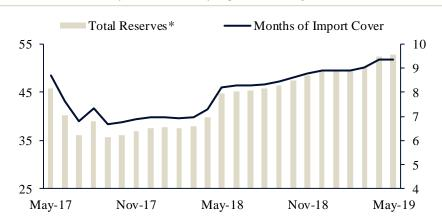
The trade balance surplus remained healthy at USD 3.7 Bn in May

(USD Bn)



QCB foreign exchange (FX) reserves rose to reach USD 52.7 Bn in May

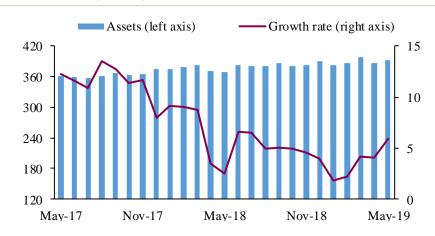
(USD Bn; reserves, left axis; months of import cover, right axis)



Money and Banking

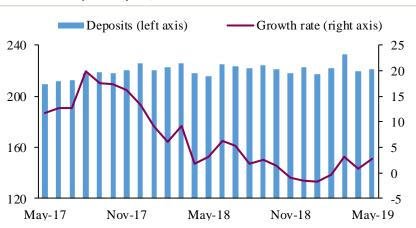
Bank asset growth was 5.9% y/y in May

(USD Bn and % year on year)



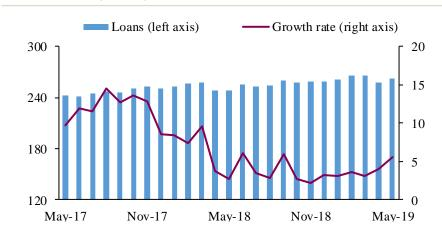
Bank deposit growth was 2.7% y/y in May

(USD Bn and % year on year)

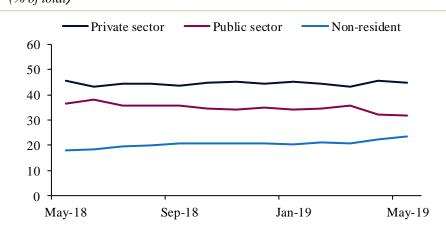


Credit growth was 5.6% y/y in May

(USD Bn and % year on year)



Private sector, public sector deposits decreased respectively 0.9%, 0.4% m/m while non-resident deposits increased 5.5% m/m in May (% of total)



6

***** QNB

Sources: Haver Analytics, QCB, QNB analysis

Money and Banking

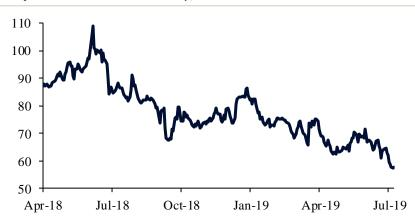
Broad money supply (M2) declined 4.5% y/y in May

(USD Bn and % year on year)



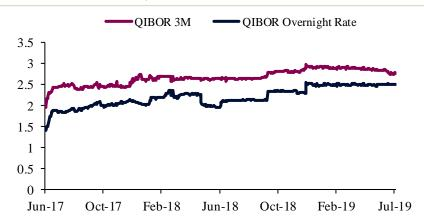
Qatar Sovereign 5-year CDS Spreads around 60 bps

(Basis points, latest data as at 5th July)



Interbank rates remained broadly stable

(%, latest data as at 5th July)



QIBOR 3-month interest rates remained stable while USD LIBOR 3-month interest rates drifted down

(%, latest data as at 5th July)





Latest Publications

QNB Economics Weekly Commentary

Leaders pause for breath at the G20 Summit

Beware global risks

US Fed: is the tail wagging the dog?

ECB between a rock and a hard place

Evolution rather than revolution in US Fed's framework review

Brexit uncertainty a persistent drag on the UK economy

Unpacking the effects of US-China trade disputes

Natural gas essential for transition to low carbon energy

Unpacking China's Belt & Road Initiative

Capital flows to Emerging Markets seeing a rebound in 2019

Election results in Indonesia likely positive for structural reforms

China's economy responding to healthy policy stimulus

QNB Economics Insight Report



Qatar 2018



Kuwait 2018



China 2018



<u>Turkey 2017</u>



Qatar December 2017



Indonesia 2017



This report is produced by the QNB Economics Team. For questions, or to receive the report by email each month, please contact:

QNB Economics

Tel: (+974) 4453 4642/43 economics@qnb.com

DISCLAIMER: This publication has been prepared by Qatar National Bank ("QNB"). QNB is regulated by the Qatar Central Bank. This publication expresses the views and opinions of QNB Economics at a given time only. It is not an offer, promotion or recommendation to buy or sell securities or other investments, nor is it intended to constitute legal, tax, accounting, or financial advice. We therefore strongly advise potential investors to seek independent professional advice before making any investment decision. Although the information in this report has been obtained from sources that are believed to be reliable, we have not independently verified all such information and it may not be accurate or complete. While this publication has been prepared with the utmost degree of care by our analysts, no warranties are provided as to the accuracy and completeness of the information it may contain, and any liability in that respect is declined. QNB reserves the right to amend the views and opinions expressed in this publication at any time. They may also express viewpoints or make investment decisions that differ significantly from, or even contradict, the views and opinions included in this report.

COPYRIGHT: This report is distributed on a complimentary basis to valued business partners of QNB. It may not be reproduced in whole or in part without permission

