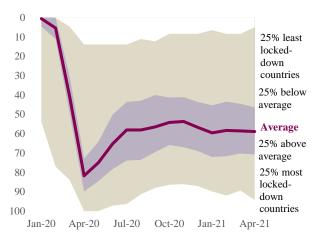


Economic Commentary

Diverse approaches to managing the pandemic continue

In response to the global Covid-19 pandemic, countries across the world implemented a range of restrictive policies to impose social distancing and help reduce the severity of the pandemic. Most countries introduced tight lockdowns in April last year before relaxing them gradually during the rest of the year (Chart 1). A number of countries then needed to tighten their lockdowns again to respond to a surge in cases of Covid-19 during winter in the Northern Hemisphere. However, every country is different and that has led to a wide range of approaches to managing the pandemic.

Chart 1: Lockdown stringency, over time (0 = no lockdown, 100 = full lockdown)

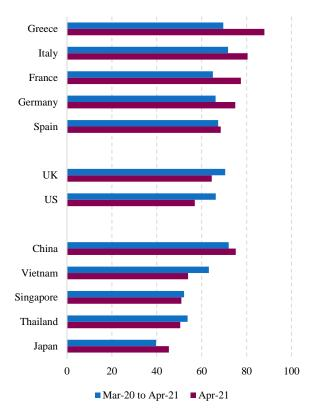


Sources: Oxford Government Response Tracker and QNB analysis

A lot has already been written on the topic of government responses to the pandemic. The main metric used for lockdowns in most analyses is the Oxford Coronavirus Government Response Tracker's Stringency Index. This is a composite measure of government responses across: school closures; workplace closures; cancellation of public events; restrictions on public gatherings; closures of public transport; stay-at-home requirements; public information campaigns; restrictions on internal movements; and international travel controls.

In this article we use this stringency metric to do a stock-take of the policy measures taken by many governments around the world. This will help to validate our assessment of how quickly their economies will be able to recover during the rest of the year. We consider a number of major economies in three groups: 5 Euro area (EA) economies; the United Kingdom (UK) and the United States (US); and 5 Asian economies (Chart 2).

Chart 2: Lockdown stringency, across countries (0 = no lockdown, 100 = full lockdown)



Sources: Oxford Government Response Tracker and QNB analysis

Euro area countries were hit hard by the first wave of the pandemic in early 2020, but also by the winter surge at the end of the year. They therefore had tight lockdowns on average over the past 14 months and still have some of the tightest lockdowns in the world in April 2021 (Chart 2). This understandably had a negative impact on their economies.

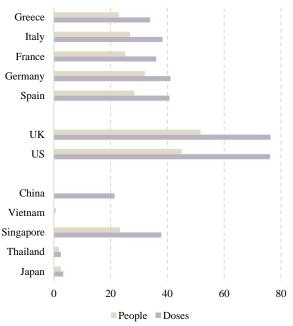
Like Europe, **the UK and the US** were hit hard by the first wave of the pandemic and also needed to impose tight lockdowns (Chart 2). However, both countries have made rapid progress with vaccination campaigns (Chart 3), which is allowing them to ease lockdowns gradually over the next few months and unlock their economic recoveries.



Economic Commentary

QNB Economics economics@qnb.com 16 May 2021

Chart 3: Vaccination progress, across countries (per 100 people)¹



1) Note that most vaccines against Covid-19 require two doses Sources: Official data collated by Our World in Data and QNB analysis

In contrast, many **Asian economies** are much more experienced at managing virus pandemics after a number of bird flu and swine flu outbreaks over the past few decades. Countries like China and Vietnam focused on contact tracing to help reduce the spread of the pandemic and tend to be much faster imposing

localised lockdowns when new outbreaks are found. This allowed many Asian economies to avoid imposing as stringent national lockdowns for as long as was necessary in Europe and the US. However, success at managing the pandemic in 2020 may be one reason why many Asian economies have made slow progress with vaccinating their populations against Covid-19 (Chart 3). This is likely to constrain their otherwise strong economic recoveries during the rest of the year. Tourism dependent economies like Thailand are particularly exposed to this headwind to their recoveries and are therefore dependent on continued strong global demand for consumer goods produced by their export-orientated manufacturing sectors.

We conclude that the divergence in how countries are responding to the ongoing pandemic, in terms of both lockdowns and vaccination campaigns, is leading to different timing and strength of economic recovery. Indeed, countries that have taken proactive approaches to both lockdowns and vaccinations are best placed to benefit from stronger recoveries sooner. Whereas countries that have delayed either lockdowns or vaccination campaigns, face the challenge of higher numbers of new Covid-19 cases. This will cause an unavoidable delay to their economic recoveries due to lower confidence and restrictions on international travel imposed by others.

QNB Economics Team: James Mason*

Senior Economist +974-4453-4643

* Corresponding author

<u>Luiz Pinto</u> Economist +974-4453-4642

DISCLAIMER: The information in this publication ("Information") has been prepared by Qatar National Bank (Q.P.S.C.) ("QNB") which term includes its branches and affiliated companies. The Information is believed to be, and has been obtained from, sources deemed to be reliable; however, QNB makes no guarantee, representation or warranty of any kind, express or implied, as to the Information's accuracy, completeness or reliability and shall not be held responsible in any way (including in respect of negligence) for any errors in, or omissions from, the Information. QNB expressly disclaims all warranties or merchantability or fitness for a particular purpose with respect to the Information. Any hyperlinks to third party websites are provided for reader convenience only and QNB does not endorse the content of, is not responsible for, nor does it offer the reader any reliance with respect to the accuracy or security controls of these websites. QNB is not acting as a financial adviser, consultant or fiduciary with respect to the Information and is not providing investment, legal, tax or accounting advice. The Information presented is general in nature: it is not advice, an offer, promotion, solicitation or recommendation in respect of any information or products presented in this publication. This publication is provided solely on the basis that the recipient will make an independent evaluation of the Information at the recipient's sole risk and responsibility. It may not be relied upon to make any investment decision. QNB recommends that the recipient obtains investment, legal, tax or accounting advise from independent professional advisors before making any investment decision. Any opinions expressed in this publication are the opinions of the author as at the date of publication. They do not necessarily reflect the opinions of QNB who reserves the right to amend any Information at any time without notice. QNB, its directors, officers, employees, representatives or agents do not assume any liability for any loss, injury, damages or expenses that may result from or be related in any way to the reliance by any person upon the Information. The publication is distributed on a complementary basis and may not be distributed, modified, published, re-posted, reused, sold, transmitted or reproduced in whole or in part without the permission of QNB. The Information has not, to the best of QNB's knowledge, been reviewed by Qatar Central Bank, the Qatar Financial Markets Authority, nor any governmental, quasi-governmental, regulatory or advisory authority either in or outside Qatar and no approval has been either solicited or received by QNB in respect of the Information.