

الخدمات المالية Financial Services

Weekly Market Report

Thursday, 10 October 2024

Market Review and Outlook

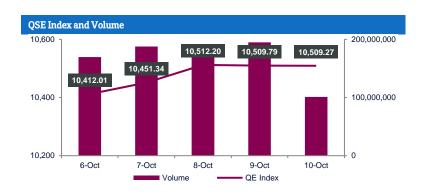
The Qatar Stock Exchange (QSE) Index increased by 44.02 points or 0.4% during the week to close at 10,509.27. Market capitalization gained 0.4% to reach QR616.1 billion (bn) from QR613.3bn at the end of the previous trading week. Of the 51 traded companies, 20 ended the week Higher and 31 ended lower. Qatar General Insurance & Reinsurance Company (QGRI) was the best performing stock for the week, going up by 15.2%. Meanwhile, Qatar German Medical Devices Company (QGMD) was the worst performing stock for the week, going down by 3.3%.

QNB Group (QNBK), Qatar International Islamic Bank (QIIK), and Commercial Bank (CBQK) were the main contributors to the weekly index rise. QNBK and QIIK added 32.90 and 10.84 points to the index, respectively. Further, CBQK put on another 9.57 points.

Traded value during the week fell by 11.9% to QR1,952.7mn from QR2,217.1mn in the prior trading week. QNB Group (QNBK) was the top value traded stock during the week with total traded value of QR196.3mn.

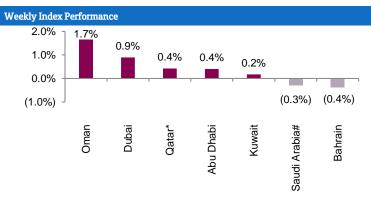
Traded volume dropped by 12.0% to 841.7mn shares compared with 956.2mn shares in the prior trading week. The number of transactions declined by 9.3% to 71,222 vs 78,555 in the prior week. Al Faleh Educational Holding (FALH) was the top volume traded stock during the week with total traded volume of 83.6mn shares.

Foreign institutions remained bearish, ending the week with net selling of QR54.9mn vs. net selling of QR47.1mn in the prior week. Qatari institutions remained bullish with net buying of QR156.0mn vs. net buying of QR57.8mn in the week before. Foreign retail investors ended the week with net selling of QR35.2mn vs. net selling of QR19.9mn in the prior week. Qatari retail investors recorded net selling of QR66.0mn vs. net buying of QR9.2mn the week before. YTD (as of Today's closing), global foreign institutions were net buyers by \$6.6mn, while GCC institutions were net sellers of Qatari stocks by \$316.5mn.



Market Indicators	Week ended. Oct 10, 2024	Week ended. Oct 03, 2024	Chg. %
Value Traded (QR mn)	1,952.7	2,217.1	(11.9)
Exch. Market Cap. (QR mn)	616,083.7	613,334.8	0.4
Volume (mn)	841.7	956.2	(12.0)
Number of Transactions	71,222	78,555	(9.3)
Companies Traded	51	51	0.0
Market Breadth	20:31	12:38	-

Market Indices	Close	WTD%	MTD%	YTD%
Total Return	23,966.65	0.4	(1.0)	3.1
ALL Share Index	3,756.12	0.5	(0.8)	3.5
Banks and Financial Services	4,674.39	1.1	(0.4)	2.0
Industrials	4,251.43	0.2	(0.0)	3.3
Transportation	5,324.22	0.6	(0.7)	24.2
Real Estate	1,576.55	(1.8)	(2.9)	5.0
Insurance	2,381.24	0.1	(2.0)	(9.5)
Telecoms	1,756.29	(0.4)	(4.0)	3.0
Consumer Goods & Services	7,725.14	(0.9)	(1.4)	2.0
Al Rayan Islamic Index	4,840.61	(0.3)	(2.0)	1.6



Regional Indices	Close	WTD%	MTD%	YTD%	Weekly Exchange Traded Value (\$ mn)	Exchange Mkt. Cap. (\$ mn)	TTM P/E**	P/B**	Dividend Yield
Qatar*	10,509.27	0.4	(1.0)	(3.0)	536.21	168,991.7	11.6	1.3	4.1
Dubai	4,437.56	0.9	(1.5)	9.3	337.57	202,828.9	8.6	1.3	5.5
Abu Dhabi	9,250.75	0.4	(1.9)	(3.4)	1,471.44	715,992.3	16.9	2.6	2.1
Saudi Arabia#	11,927.33	(0.3)	(2.4)	(0.3)	9,590.07	2,992,107.7	19.8	2.4	3.7
Kuwait	7,048.23	0.2	(1.2)	3.4	1,313.65	150,416.4	18.6	1.7	3.4
Oman	4,750.96	1.7	0.9	5.2	27.86	24,081.3	12.2	0.9	5.3
Bahrain	1,998.90	(0.4)	(0.7)	1.4	7.63	20,541.2	7.8	0.7	3.6

Source: Bloomberg, country exchanges and Zawya (** Trailing Twelve Months; * Value traded (\$ mn) do not include special trades, if any; *Data as of October 09, 2024)

• QNB Group discloses the financial statements for Quarter 3 of 2024 - Income statement results: Net profit for the nine months ended 30 September 2024 reached QR12.7bn, an increase of 7% compared to same period last year, demonstrating stable nature of QNB Group's financial results. Operating Income increased by 5% to reach QR30.5bn which reflects the Group's ability to maintain successful growth across a range of revenue sources. QNB Group's efficiency (cost to income) ratio stood at 22.4%, which is considered one of the best ratios among large financial institutions in the MEA region.

Balance sheet drivers: Total Assets as at 30 September 2024 reached QR1,279bn, an increase of 8% from 30 September 2023, mainly driven by growth in loans and advances by 11% to reach QR905bn. Customer deposits increased by 11% to reach QR909bn from 30 September 2023, due to successful deposit mobilization. QNB's loans to deposits ratio stood at 99.5% as at 30 September 2024.

Credit quality: The ratio of non-performing loans to gross loans stood at 3% as at 30 September 2024, one of the lowest amongst financial institutions in the MEA region, reflecting the high quality of the Group's loan book and the effective management of credit risk. Also, during the period, loan loss charge decreased to QR5.2bn, representing a decrease of 14% compared to September 2023. In addition, loan loss coverage ratio stood at 100%, which reflects the prudent approach adopted by the Group towards non-performing loans.

Regulatory ratios: QNB Group's Capital Adequacy Ratio (CAR) as at 30 September 2024 amounted to 19.5%. Liquidity Coverage Ratio (LCR) and Net Stable Funding Ratio (NSFR) as at 30 September 2024 amounted to 154% and 104% respectively. These ratios are higher than the regulatory minimum requirements of the Qatar Central Bank and Basel III requirements.

EPS: The Earnings per Share (EPS) amounted to QR1.28 as of 30th September 2024 versus Earnings per Share (EPS) QR1.19 for the same period in 2023. (QNB Press Release, QSE)

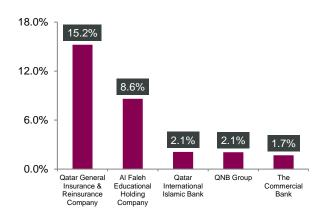
- QNB Group announces commencement of share buyback QNB Group ("QNBK") will commence its share repurchase up to QR2.9bn of ordinary shares. QNB Group previously announced its intention to commence the buyback after the publication of interim financial statements for the nine months period ending 30 September 2024, subject to market conditions and in accordance with QFMA share buyback rules and regulations. (QSE)
- GIS plans to list Al Koot Insurance and Reinsurance Company on QSE - Gulf International Services (GIS), one of the region's leading oil and gas service providers, has announced plans to list its wholly owned subsidiary, Al Koot Insurance and Reinsurance Company, on the Qatar Stock Exchange as a Qatari Public Shareholding Company. The decision, taken during the board of directors meeting held on October 9, 2024, is subject to fulfilling all necessary conditions and requirements as stipulated by the Qatar Central Bank Law, along with securing the required regulatory approvals. This move marks a significant step in GIS's strategic plans to enhance its market position and unlock greater value for shareholders. GIS stated that further details, including outcomes of related due diligence studies, will be disclosed in compliance with applicable regulations and rules governing the listing process. This development is anticipated to strengthen Al Koot's position in Qatar's growing insurance and reinsurance market. (Qatar Tribune)
- Ooredoo raises \$500mn through historic oversubscribed international 10-year bond issue - Ooredoo today announced the

- successful completion of its \$500mn issuance of senior unsecured 144A/RegS notes ("The Notes"). The Notes were issued by its wholly owned subsidiary, Ooredoo International Finance Limited, under the existing \$5bn Global Medium Term Notes program on the Irish Stock Exchange and are unconditionally and irrevocably guaranteed by Ooredoo. The Notes are rated A2 by Moody's. The Notes were priced at an annual coupon rate of 4.625% and mature in October 2034. The transaction achieved a spread of 88 basis points over 10-year U.S. Treasuries, marking the tightest spread ever achieved in Ooredoo's history, as well as one of the lowest for an emerging market corporate issuer and the lowest for a global telecommunications company on a 10-year bond since 2020. The issuance was oversubscribed by 3.6 times attracting a diverse group of investors including asset managers, fund managers, insurance and pensions companies, banks and sovereign wealth funds, from the United States, the United Kingdom, Europe, Asia and the MENA region. Net proceeds from the sale of the Notes will be used for Ooredoo's general corporate purposes, including refinancing of its existing indebtedness. Aziz Aluthman Fakhroo, Group CEO, Ooredoo, said: "The strong interest in this bond issuance underscores investors' confidence in Ooredoo's strategy as well as its operational and financial performance. Achieving the narrowest spread over 10-year U.S. Treasuries in the company's history also reflects the market view that Ooredoo is seen as a reliable, secure and future-proofed investment option. The issuance comes at an important time for our company, as we continue our journey to becoming the MENA region's leading digital infrastructure provider." The issuance was arranged and offered through a syndicate of joint global coordinators and joint bookrunners comprised of Citigroup Global Markets Limited, J.P. Morgan Securities plc, HSBC Bank plc and joint bookrunners comprising of Crédit Agricole Corporate and Investment Bank, DBS Bank Ltd. and QNB Capital LLC. Ooredoo Group last month announced a landmark \$550mn financing deal to accelerate the growth of its data center business and unlock new opportunities in AI and Cloud computing. This follows the establishment of the MENA Digital Hub earlier this year, Ooredoo's new, carrier-neutral data center company, which is set to transform the region's digital infrastructure. (QSE)
- Qatar Navigation ("Milaha") signs an agreement with North Oil Company valued at OR792mn - Oatar Navigation ("Milaha"), the leading provider of maritime and logistics solutions has announced a significant ten-years contract award through its subsidiary, Halul Offshore Services Company W.L.L. with North Oil Company (NOC) to operate "Milaha Al Shaheen"; the first flagship jack-up barge in Qatar. This significant achievement underscores Milaha's commitment to enhancing Qatar's offshore capabilities and supporting the Qatar National Vision 2030. The Milaha Al Shaheen, a self-elevating, self-propelled jack-up barge featuring four legs with a leg length of 104 meters, represents a crucial advancement in Qatar's offshore infrastructure, reinforcing its global position in the oil and gas sector. Equipped with a 300-ton crane and accommodations for up to 304 persons on board (POB), the Milaha Al Shaheen is designed to support a range of offshore operations while adhering to the highest environmental sustainability standards. This reflects Milaha's dedication to responsible maritime practices and aligns with Qatar's broader environmental goals. The long-term contract with NOC, valued at QR792mn, highlights confidence in Qatar's maritime and offshore engineering expertise, emphasizing the strategic importance of leveraging local assets. Mr. Fahad Saad

- Al-Qahtani, Group CEO of Milaha, stated, "We are honored to introduce the Milaha Al Shaheen as the first Qatari flagged jackup barge under a long-term agreement with NOC. This milestone not only advances Qatar's offshore services but also supports the Qatar National Vision 2030 by enhancing local expertise and resources. Our commitment to sustainability and responsible operations is reflected in every aspect of this project." The Milaha Al Shaheen will play a key role in upcoming offshore projects, aligning with Milaha's long-term vision of boosting the local economy and establishing Qatar as a leading player in the global maritime industry. As part of the contract, Milaha will ensure that the barge is supported by highly skilled professionals and technical experts, further advancing our objective to promote local employment and skills development in Qatar's maritime industry. (QSE)
- Qatar Electricity and Water Company announces 500 MW Peak Power Unit development project Qatar Electricity and Water Company, in cooperation with Qatar General Electricity and Water Corporation "KAHRAMAA", is studying the development of a project to build, own and operate peak units with a production capacity of 500 megawatts ± 5% in the Ras Abu Fontas area, in order to meet the needs of the State of Qatar for electricity. Work is currently underway to evaluate the technical and commercial offers to select the main contractor for the project, and a comprehensive offer will be submitted to KAHRAMAA in the coming period. (QSE)
- OatarEnergy LNG awards McDermott EPCI contract for the North Field South Offshore Pipelines and Cables Project - McDermott has been awarded an engineering, procurement, construction and installation (EPCI) contract by QatarEnergy LNG for the North Field South (NFS) Offshore Pipelines and Cables Project. This new contract is in addition to the awards received by McDermott earlier for the NFS Pipelines FEED, the NFS Jackets EPCI, and the NFXP Topsides and Pipelines which included the NFS Topsides. The NFS infrastructure is designed to supply feed gas for two additional LNG trains and is part of the North Field Expansion Project (NFXP), which will help increase the total LNG production in the State of Qatar from the current 77 million tons per annum (MTPA) to 142 MTPA. "McDermott is unique in Qatar in that we have been operating and supporting the offshore energy industry since its early developments in the 1990s. Consequently, we have a long history within the energy sector there and have followed its growth from that time until today," said Mike Sutherland, McDermott's Senior Vice President, Offshore Middle East. "We look forward to continuing to work closely with QatarEnergy LNG to contribute to the completion of this strategic offshore development." "We're honored to once again receive the trust of QatarEnergy and QatarEnergy LNG to deliver some of their largest and most strategically important projects," said Neil Gunnion, McDermott's Qatar Country Manager and Vice President Operations. "McDermott is now responsible for all of the offshore infrastructure associated with Qatar's massive North Field Expansion, with the execution done predominantly in Qatar. Between our main execution center in Doha and our QFAB fabrication facility in Ras Laffan, we are able to deliver complex offshore projects for Qatar, in Qatar." The scope of the contract comprises EPCI of almost 250 kilometers of offshore and onshore gas pipelines connecting five new offshore wellhead platforms with two new onshore LNG trains in addition to subsea composite power and control cables. The project will be managed from the McDermott Doha office with in-country fabrication support from the QFAB fabrication yard, and will be installed with McDermott's in-house marine assets. (PR Newswire)
- OatarEnergy enters 20-year naphtha supply agreement with Shell -QatarEnergy has entered into a long-term naphtha supply agreement with Singapore-based Shell International Eastern Trading Company (Shell). The 20-year agreement stipulates the supply of up to 18mn tonnes of naphtha to be delivered to Shell starting in April 2025. In remarks on this occasion, HE the Minister of State for Energy Affairs Saad bin Sherida al-Kaabi, also the President and CEO of QatarEnergy said, "We are delighted to sign QatarEnergy's first 20year naphtha sales agreement, the largest and longest to date. This is our second such agreement with Shell since 2019 and builds on our strategy of stronger relations with established end-users and partners." He added: "Today's signing further strengthens QatarEnergy's relationship with Shell, which is not only a reliable naphtha off-taker but also a major counterpart and strategic partner. We look forward to building on our longstanding relationship with Shell and achieving greater mutual successes along the way." Wael Sawan, CEO, Shell, said, "We are honored to enter into this long-term agreement with our esteemed partner, QatarEnergy. This deal will support Shell as we deliver more value for our customers worldwide. Today's signing marks another significant milestone in our longestablished partnership." QatarEnergy and Shell have a longstanding strategic partnership through several shared investments in the energy industry in Qatar and globally, including QatarEnergy LNG projects, the Pearl GTL Plant, and several other joint investments. (Gulf Times)
- Qatar on track to attract 6mn visitors annually The State of Qatar is on the right track to achieve its ambitious goal to attract 6mn visitors in a year by 2030, said a top official. "Qatar is making steady progress in the tourism sector and in promoting it as a unique tourist destination," said Visit Qatar CEO Eng. Abdulaziz Ali Al Mawlawi. Speaking to Qatar TV recently, he said the number of visitors in 2022, when Qatar hosted FIFA World Cup, was approximately 2.4mn. "After the World Cup, in 2023, the number of visitors crossed 4mn which is a big leap. First eight months of this year, 2024, saw around three and a half million visitors," said Al Mawlawi. He said that in the next four months will have many events and activities that will attract many visitors, whether from the region or international level. "We are expected to exceed the number of visitors in 2024 compared to those in 2023. We are likely to meet the target of attracting 6mn visitors in a year in coming few years," said Al Mawlawi. Qatar has all types of tourism attractions, he said adding with the support of leadership, the country worked for past many years to boost tourism sector by establishing a solid infrastructure for attracting regional and international tourists. "Hamad International Airport (HIA) is considered the best airports of the world. Qatar Airways connects Doha with over 170 cities of the world," said Al Mawlawi. He said that Qatar has an integrated infrastructure through public transportation, hotels at all levels, shopping complexes, cultural tourism, and world-class museums among many other tourist attractions. Qatar has always recognized the significant impact of the tourism industry. The recent unveiling of the Third National Development Strategy for 2024-2030 is a testament to this commitment, outlining the roadmap for the next phase of Qatar's development and aiming to achieve the Qatar National Vision 2030. Among its key focus areas, the strategy highlights the tourism sector as a pivotal component in the country's economic diversification efforts, crucial for driving sustainable economic growth. (Peninsula Qatar)

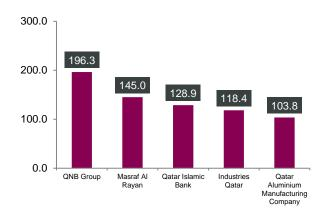
Qatar Stock Exchange

Top Gainers



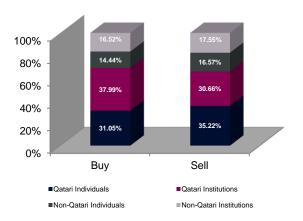
Source: Qatar Stock Exchange (QSE)

Most Active Shares by Value (QR Million)



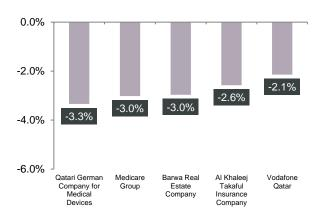
Source: Qatar Stock Exchange (QSE)

Investor Trading Percentage to Total Value Traded



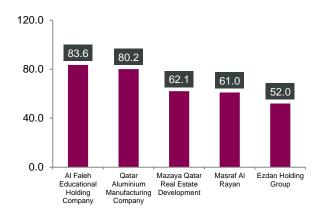
Source: Qatar Stock Exchange (QSE)

Top Decliners



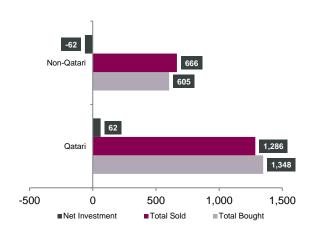
Source: Qatar Stock Exchange (QSE)

Most Active Shares by Volume (Million)



Source: Qatar Stock Exchange (QSE)

Net Traded Value by Nationality (QR Million)



Source: Qatar Stock Exchange (QSE)

TECHNICAL ANALYSIS OF THE OSE INDEX



The QE Index declined by 0.4% for the week, closing at 10,509.27. The index continues to consolidate within a defined range between 10,800 (resistance) and 9,800 (support). A confirmed breakout above the 10,800-resistance level is needed to trigger a bullish continuation, while failure to do so suggests the index will remain in consolidation.

DEFINITIONS OF KEY TERMS USED IN TECHNICAL ANALYSIS

RSI (Relative Strength Index) indicator – RSI is a momentum oscillator that measures the speed and change of price movements. The RSI oscillates between 0 to 100. The index is deemed to be overbought once the RSI approaches the 70 level, indicating that a correction is likely. On the other hand, if the RSI approaches 30, it is an indication that the index may be getting oversold and therefore likely to bounce back.

MACD (Moving Average Convergence Divergence) indicator – The indicator consists of the MACD line and a signal line. The divergence or the convergence of the MACD line with the signal line indicates the strength in the momentum during the uptrend or downtrend, as the case may be. When the MACD crosses the signal line from below and trades above it, it gives a positive indication. The reverse is the situation for a bearish trend.

Candlestick chart – A candlestick chart is a price chart that displays the high, low, open, and close for a security. The 'body' of the chart is portion between the open and close price, while the high and low intraday movements form the 'shadow'. The candlestick may represent any time frame. We use a one-day candlestick chart (every candlestick represents one trading day) in our analysis.

Doji candlestick pattern – A Doji candlestick is formed when a security's open and close are practically equal. The pattern indicates indecisiveness, and based on preceding price actions and future confirmation, may indicate a bullish or bearish trend reversal.

Shooting Star/Inverted Hammer candlestick patterns – These candlestick patterns have a small real body (open price and close price are near to each other), and a long upper shadow (large intraday movement on the upside). The Shooting Star is a bearish reversal pattern that forms after a rally. The Inverted Hammer looks exactly like a Shooting Star, but forms after a downtrend. Inverted Hammers represent a potential bullish trend reversal.

Qatar National Bank Qatar Islamic Bank Commercial Bank of Qatar Doha Bank Al Ahli Bank Qatar International Islamic Bank Masraf Al Rayan Lesha Bank National Leasing Dlala Holding Qatar & Oman Investment Islamic Holding Group Dukhan Bank Banking and Financial Services Zad Holding Qatar German Co. for Medical Devices Salam International Investment Baladna Medicare Group Qatar Cinema & Film Distribution Qatar Fuel Widam Food Mannai Corp. Al Meera Consumer Goods Mekdam Holding Group Meeza QSTP Al Faleh Education Holding Consumer Goods and Services Qatar Industrial Manufacturing Qatar Electricity and Water Aamal Gulf International Services Mesaieed Petrochemical Holding	17.29 20.95 4.33 1.74 3.71 10.65 2.37 1.39 0.80 1.22 0.73 4.25 3.73 13.40 1.59 0.69 1.37 4.44 2.66 15.15 2.71	2.07 0.24 1.69 1.52 (1.07) 2.11 (1.38) 1.16 (1.73) (0.25) (0.54) 1.02 (1.97) (1.47) (3.34) (1.58) 1.11 (3.02)	4.60 (2.56) (30.18) (4.86) 2.43 (0.37) (10.85) 5.22 9.33 (7.50) (23.03) 2.46 (6.16) (0.74) 9.79	159,698 49,503 17,521 5,398 9,465 16,121 22,013 1,559 394 232 231 241 19,523 301,899 3,851	10.5 11.8 6.1 6.8 11.6 15.7 15.4 14.0 23.9 477.3 N/A 15.0	1.7 1.9 0.9 0.5 1.4 2.2 0.9 1.2 0.6 1.3 1.0 1.5	3.8 2.4 5.8 4.3 6.7 4.3 4.2 N/A 3.8 N/A N/A 1.2 4.3
Commercial Bank of Qatar Doha Bank Al Ahli Bank Qatar International Islamic Bank Masraf Al Rayan Lesha Bank National Leasing Dlala Holding Qatar & Oman Investment Islamic Holding Group Dukhan Bank Banking and Financial Services Zad Holding Qatar German Co. for Medical Devices Salam International Investment Baladna Medicare Group Qatar Cinema & Film Distribution Qatar Fuel Widam Food Mannai Corp. Al Meera Consumer Goods Mekdam Holding Group Meeza QSTP Al Faleh Education Holding Consumer Goods and Services Qatar Industrial Manufacturing Qatar Data Coment Industries Qatar Qatar Investors Group Qatar Electricity and Water Aamal Gulf International Services	4.33 1.74 3.71 10.65 2.37 1.39 0.80 1.22 0.73 4.25 3.73 13.40 1.59 0.69 1.37 4.44 2.66 15.15	1.69 1.52 (1.07) 2.11 (1.38) 1.16 (1.73) (0.25) (0.54) 1.02 (1.97) (1.47) (3.34) (1.58) 1.11	(30.18) (4.86) 2.43 (0.37) (10.85) 5.22 9.33 (7.50) (23.03) 2.46 (6.16)	17,521 5,398 9,465 16,121 22,013 1,559 394 232 231 241 19,523 301,899	6.1 6.8 11.6 15.7 15.4 14.0 23.9 477.3 N/A	0.9 0.5 1.4 2.2 0.9 1.2 0.6 1.3 1.0	5.8 4.3 6.7 4.3 4.2 N/A 3.8 N/A N/A 1.2
Doha Bank Al Ahli Bank Qatar International Islamic Bank Masraf Al Rayan Lesha Bank National Leasing Dlala Holding Qatar & Oman Investment Islamic Holding Group Dukhan Bank Banking and Financial Services Zad Holding Qatar German Co. for Medical Devices Salam International Investment Baladna Medicare Group Qatar Cinema & Film Distribution Qatar Fuel Widam Food Mannai Corp. Al Meera Consumer Goods Mekdam Holding Group Meeza QSTP Al Faleh Education Holding Consumer Goods and Services Qatar Industrial Manufacturing Qatar National Cement Industries Qatar Qatar Investors Group Qatar Electricity and Water Aamal Gulf International Services	1.74 3.71 10.65 2.37 1.39 0.80 1.22 0.73 4.25 3.73 13.40 1.59 0.69 1.37 4.44 2.66 15.15 2.71	1.52 (1.07) 2.11 (1.38) 1.16 (1.73) (0.25) (0.54) 1.02 (1.97) (1.47) (3.34) (1.58)	(4.86) 2.43 (0.37) (10.85) 5.22 9.33 (7.50) (23.03) 2.46 (6.16)	5,398 9,465 16,121 22,013 1,559 394 232 231 241 19,523 301,899	6.8 11.6 15.7 15.4 14.0 23.9 477.3 N/A	0.5 1.4 2.2 0.9 1.2 0.6 1.3 1.0	4.3 6.7 4.3 4.2 N/A 3.8 N/A N/A
Al Ahli Bank Qatar International Islamic Bank Masraf Al Rayan Lesha Bank National Leasing Dlala Holding Qatar & Oman Investment Islamic Holding Group Dukhan Bank Banking and Financial Services Zad Holding Qatar German Co. for Medical Devices Salam International Investment Baladna Medicare Group Qatar Cinema & Film Distribution Qatar Fuel Widam Food Mannai Corp. Al Meera Consumer Goods Mekdam Holding Group Meeza QSTP Al Faleh Education Holding Consumer Goods and Services Qatar Industrial Manufacturing Qatar National Cement Industries Qatar Qatar Investors Group Qatar Electricity and Water Aamal Gulf International Services	3.71 10.65 2.37 1.39 0.80 1.22 0.73 4.25 3.73 13.40 1.59 0.69 1.37 4.44 2.66 15.15	(1.07) 2.11 (1.38) 1.16 (1.73) (0.25) (0.54) 1.02 (1.97) (1.47) (3.34) (1.58) 1.11	2.43 (0.37) (10.85) 5.22 9.33 (7.50) (23.03) 2.46 (6.16)	9,465 16,121 22,013 1,559 394 232 231 241 19,523 301,899	11.6 15.7 15.4 14.0 23.9 477.3 N/A 15.0	1.4 2.2 0.9 1.2 0.6 1.3 1.0	6.7 4.3 4.2 N/A 3.8 N/A N/A 1.2
Qatar International Islamic Bank Masraf Al Rayan Lesha Bank National Leasing Dlala Holding Qatar & Oman Investment Islamic Holding Group Dukhan Bank Banking and Financial Services Zad Holding Qatar German Co. for Medical Devices Salam International Investment Baladna Medicare Group Qatar Cinema & Film Distribution Qatar Fuel Widam Food Mannai Corp. Al Meera Consumer Goods Mekdam Holding Group Meeza QSTP Al Faleh Education Holding Consumer Goods and Services Qatar Industrial Manufacturing Qatar National Cement Industries Qatar Qatar Investors Group Qatar Electricity and Water Aamal Gulf International Services	10.65 2.37 1.39 0.80 1.22 0.73 4.25 3.73 13.40 1.59 0.69 1.37 4.44 2.66 15.15 2.71	2.11 (1.38) 1.16 (1.73) (0.25) (0.54) 1.02 (1.97) (1.47) (3.34) (1.58) 1.11	(0.37) (10.85) 5.22 9.33 (7.50) (23.03) 2.46 (6.16)	16,121 22,013 1,559 394 232 231 241 19,523 301,899	15.7 15.4 14.0 23.9 477.3 N/A 15.0	2.2 0.9 1.2 0.6 1.3 1.0	4.3 4.2 N/A 3.8 N/A N/A
Masraf Al Rayan Lesha Bank National Leasing Dlala Holding Qatar & Oman Investment Islamic Holding Group Dukhan Bank Banking and Financial Services Zad Holding Qatar German Co. for Medical Devices Salam International Investment Baladna Medicare Group Qatar Cinema & Film Distribution Qatar Fuel Widam Food Mannai Corp. Al Meera Consumer Goods Mekdam Holding Group Meeza QSTP Al Faleh Education Holding Consumer Goods and Services Qatar Industrial Manufacturing Qatar National Cement Industries Qatar Qatar Investors Group Qatar Electricity and Water Aamal Gulf International Services	2.37 1.39 0.80 1.22 0.73 4.25 3.73 13.40 1.59 0.69 1.37 4.44 2.66 15.15	(1.38) 1.16 (1.73) (0.25) (0.54) 1.02 (1.97) (1.47) (3.34) (1.58) 1.11	(10.85) 5.22 9.33 (7.50) (23.03) 2.46 (6.16) (0.74)	22,013 1,559 394 232 231 241 19,523 301,899	15.4 14.0 23.9 477.3 N/A 15.0	0.9 1.2 0.6 1.3 1.0	4.2 N/A 3.8 N/A N/A
Lesha Bank National Leasing Dlala Holding Qatar & Oman Investment Islamic Holding Group Dukhan Bank Banking and Financial Services Zad Holding Qatar German Co. for Medical Devices Salam International Investment Baladna Medicare Group Qatar Cinema & Film Distribution Qatar Fuel Widam Food Mannai Corp. Al Meera Consumer Goods Mekdam Holding Group Meeza QSTP Al Faleh Education Holding Consumer Goods and Services Qatar Industrial Manufacturing Qatar National Cement Industries Qatar Qatar Investors Group Qatar Electricity and Water Aamal Gulf International Services	1.39 0.80 1.22 0.73 4.25 3.73 13.40 1.59 0.69 1.37 4.44 2.66 15.15	1.16 (1.73) (0.25) (0.54) 1.02 (1.97) (1.47) (3.34) (1.58) 1.11	5.22 9.33 (7.50) (23.03) 2.46 (6.16) (0.74)	1,559 394 232 231 241 19,523 301,899	14.0 23.9 477.3 N/A 15.0	1.2 0.6 1.3 1.0 1.5	N/A 3.8 N/A N/A 1.2
National Leasing Dlala Holding Qatar & Oman Investment Islamic Holding Group Dukhan Bank Banking and Financial Services Zad Holding Qatar German Co. for Medical Devices Salam International Investment Baladna Medicare Group Qatar Cinema & Film Distribution Qatar Fuel Widam Food Mannai Corp. Al Meera Consumer Goods Mekdam Holding Group Meeza QSTP Al Faleh Education Holding Consumer Goods and Services Qatar Industrial Manufacturing Qatar National Cement Industries Qatar Qatar Investors Group Qatar Electricity and Water Aamal Gulf International Services	0.80 1.22 0.73 4.25 3.73 13.40 1.59 0.69 1.37 4.44 2.66 15.15 2.71	(1.73) (0.25) (0.54) 1.02 (1.97) (1.47) (3.34) (1.58) 1.11	9.33 (7.50) (23.03) 2.46 (6.16)	394 232 231 241 19,523 301,899	23.9 477.3 N/A 15.0	0.6 1.3 1.0 1.5	3.8 N/A N/A 1.2
Dlala Holding Qatar & Oman Investment Islamic Holding Group Dukhan Bank Banking and Financial Services Zad Holding Qatar German Co. for Medical Devices Salam International Investment Baladna Medicare Group Qatar Cinema & Film Distribution Qatar Fuel Widam Food Mannai Corp. Al Meera Consumer Goods Mekdam Holding Group Meeza QSTP Al Faleh Education Holding Consumer Goods and Services Qatar Industrial Manufacturing Qatar National Cement Industries Qatar Qatari Investors Group Qatar Electricity and Water Aamal Gulf International Services	1.22 0.73 4.25 3.73 13.40 1.59 0.69 1.37 4.44 2.66 15.15 2.71	(0.25) (0.54) 1.02 (1.97) (1.47) (3.34) (1.58) 1.11	(7.50) (23.03) 2.46 (6.16) (0.74)	232 231 241 19,523 301,899	477.3 N/A 15.0	1.3 1.0 1.5	N/A N/A 1.2
Qatar & Oman Investment Islamic Holding Group Dukhan Bank Banking and Financial Services Zad Holding Qatar German Co. for Medical Devices Salam International Investment Baladna Medicare Group Qatar Cinema & Film Distribution Qatar Fuel Widam Food Mannai Corp. Al Meera Consumer Goods Mekdam Holding Group Meeza QSTP Al Faleh Education Holding Consumer Goods and Services Qatar Industrial Manufacturing Qatar National Cement Industries Qatar Qatari Investors Group Qatar Electricity and Water Aamal Gulf International Services	0.73 4.25 3.73 13.40 1.59 0.69 1.37 4.44 2.66 15.15 2.71	(0.54) 1.02 (1.97) (1.47) (3.34) (1.58) 1.11	(23.03) 2.46 (6.16) (0.74)	231 241 19,523 301,899	N/A 15.0	1.0 1.5	N/A 1.2
Islamic Holding Group Dukhan Bank Banking and Financial Services Zad Holding Qatar German Co. for Medical Devices Salam International Investment Baladna Medicare Group Qatar Cinema & Film Distribution Qatar Fuel Widam Food Mannai Corp. Al Meera Consumer Goods Mekdam Holding Group Meeza QSTP Al Faleh Education Holding Consumer Goods and Services Qatar Industrial Manufacturing Qatar National Cement Industries Qatar Qatari Investors Group Qatar Electricity and Water Aamal Gulf International Services	4.25 3.73 13.40 1.59 0.69 1.37 4.44 2.66 15.15 2.71	1.02 (1.97) (1.47) (3.34) (1.58) 1.11	2.46 (6.16) (0.74)	241 19,523 301,899	15.0	1.5	1.2
Dukhan Bank Banking and Financial Services Zad Holding Qatar German Co. for Medical Devices Salam International Investment Baladna Medicare Group Qatar Cinema & Film Distribution Qatar Fuel Widam Food Mannai Corp. Al Meera Consumer Goods Mekdam Holding Group Meeza QSTP Al Faleh Education Holding Consumer Goods and Services Qatar Industrial Manufacturing Qatar National Cement Industries Qatar Qatari Investors Group Qatar Electricity and Water Aamal Gulf International Services	3.73 13.40 1.59 0.69 1.37 4.44 2.66 15.15 2.71	(1.97) (1.47) (3.34) (1.58) 1.11	(6.16)	19,523 301,899			
Banking and Financial Services Zad Holding Qatar German Co. for Medical Devices Salam International Investment Baladna Medicare Group Qatar Cinema & Film Distribution Qatar Fuel Widam Food Mannai Corp. Al Meera Consumer Goods Mekdam Holding Group Meeza QSTP Al Faleh Education Holding Consumer Goods and Services Qatar Industrial Manufacturing Qatar National Cement Industries Qatar Qatari Investors Group Qatar Electricity and Water Aamal Gulf International Services	13.40 1.59 0.69 1.37 4.44 2.66 15.15	(1.47) (3.34) (1.58) 1.11	(0.74)	301,899	15.7	1.5	/1 4
Zad Holding Qatar German Co. for Medical Devices Salam International Investment Baladna Medicare Group Qatar Cinema & Film Distribution Qatar Fuel Widam Food Mannai Corp. Al Meera Consumer Goods Mekdam Holding Group Meeza QSTP Al Faleh Education Holding Consumer Goods and Services Qatar Industrial Manufacturing Qatar National Cement Industries Qatar Qatari Investors Group Qatar Electricity and Water Aamal Gulf International Services	1.59 0.69 1.37 4.44 2.66 15.15 2.71	(3.34) (1.58) 1.11					4.5
Qatar German Co. for Medical Devices Salam International Investment Baladna Medicare Group Qatar Cinema & Film Distribution Qatar Fuel Widam Food Mannai Corp. Al Meera Consumer Goods Mekdam Holding Group Meeza QSTP Al Faleh Education Holding Consumer Goods and Services Qatar Industrial Manufacturing Qatar National Cement Industries Qatar Qatari Investors Group Qatar Electricity and Water Aamal Gulf International Services	1.59 0.69 1.37 4.44 2.66 15.15 2.71	(3.34) (1.58) 1.11		3.85 1	10.5	7.0	4.0
Salam International Investment Baladna Medicare Group Qatar Cinema & Film Distribution Qatar Fuel Widam Food Mannai Corp. Al Meera Consumer Goods Mekdam Holding Group Meeza QSTP Al Faleh Education Holding Consumer Goods and Services Qatar Industrial Manufacturing Qatar National Cement Industries Qatar Qatari Investors Group Qatar Electricity and Water Aamal Gulf International Services	0.69 1.37 4.44 2.66 15.15 2.71	(1.58) 1.11	9.79	·	19.5 971.9	3.0 5.0	4.8
Baladna Medicare Group Qatar Cinema & Film Distribution Qatar Fuel Widam Food Mannai Corp. Al Meera Consumer Goods Mekdam Holding Group Meeza QSTP Al Faleh Education Holding Consumer Goods and Services Qatar Industrial Manufacturing Qatar National Cement Industries Qatar Qatari Investors Group Qatar Electricity and Water Aamal Gulf International Services	1.37 4.44 2.66 15.15 2.71	1.11	0.50	184			N/A
Medicare Group Qatar Cinema & Film Distribution Qatar Fuel Widam Food Mannai Corp. Al Meera Consumer Goods Mekdam Holding Group Meeza QSTP Al Faleh Education Holding Consumer Goods and Services Qatar Industrial Manufacturing Qatar National Cement Industries Qatar Qatari Investors Group Qatar Electricity and Water Aamal Gulf International Services	4.44 2.66 15.15 2.71		0.59 11.52	785 2,595	12.3 15.5	0.5 1.1	5.1
Qatar Cinema & Film Distribution Qatar Fuel Widam Food Mannai Corp. Al Meera Consumer Goods Mekdam Holding Group Meeza QSTP Al Faleh Education Holding Consumer Goods and Services Qatar Industrial Manufacturing Qatar National Cement Industries Qatar Qatari Investors Group Qatar Electricity and Water Aamal Gulf International Services	2.66 15.15 2.71		+	·		1.1	5.0
Qatar Fuel Widam Food Mannai Corp. Al Meera Consumer Goods Mekdam Holding Group Meeza QSTP Al Faleh Education Holding Consumer Goods and Services Qatar Industrial Manufacturing Qatar National Cement Industries Qatar Qatari Investors Group Qatar Electricity and Water Aamal Gulf International Services	15.15 2.71		(19.18) (8.17)	1,248 167	16.7 39.6	1.3	2.6
Widam Food Mannai Corp. Al Meera Consumer Goods Mekdam Holding Group Meeza QSTP Al Faleh Education Holding Consumer Goods and Services Qatar Industrial Manufacturing Qatar National Cement Industries Qatar Qatari Investors Group Qatar Electricity and Water Aamal Gulf International Services	2.71	(1.37)	(8.62)	15,063	14.7	1.7	5.3
Mannai Corp. Al Meera Consumer Goods Mekdam Holding Group Meeza QSTP Al Faleh Education Holding Consumer Goods and Services Qatar Industrial Manufacturing Qatar National Cement Industries Qatar Qatari Investors Group Qatar Electricity and Water Aamal Gulf International Services		0.56	14.83	488	88.8	3.0	N/A
Al Meera Consumer Goods Mekdam Holding Group Meeza QSTP Al Faleh Education Holding Consumer Goods and Services Qatar Industrial Manufacturing Qatar National Cement Industries Qatar Qatari Investors Group Qatar Electricity and Water Aamal Gulf International Services	3.85	(1.61)	(8.28)	1,758	N/A	1.9	6.5
Mekdam Holding Group Meeza QSTP Al Faleh Education Holding Consumer Goods and Services Qatar Industrial Manufacturing Qatar National Cement Industries Qatar Qatari Investors Group Qatar Electricity and Water Aamal Gulf International Services	14.62	0.62	6.02	3,012	16.4	1.9	5.8
Meeza QSTP Al Faleh Education Holding Consumer Goods and Services Qatar Industrial Manufacturing Qatar National Cement Industries Qatar Qatari Investors Group Qatar Electricity and Water Aamal Gulf International Services	3.60	0.08	(10.22)	594	12.7	2.3	N/A
Al Faleh Education Holding Consumer Goods and Services Qatar Industrial Manufacturing Qatar National Cement Industries Qatar Qatari Investors Group Qatar Electricity and Water Aamal Gulf International Services	3.42	0.56	19.17	2,219	36.7	3.2	2.4
Consumer Goods and Services Qatar Industrial Manufacturing Qatar National Cement Industries Qatar Qatari Investors Group Qatar Electricity and Water Aamal Gulf International Services	0.87	8.61	2.72	209	17.4	0.8	3.6
Qatar Industrial Manufacturing Qatar National Cement Industries Qatar Qatari Investors Group Qatar Electricity and Water Aamal Gulf International Services		0.00		32,174			
Qatar National Cement Industries Qatar Qatari Investors Group Qatar Electricity and Water Aamal Gulf International Services	2.53	(0.35)	(15.63)	1,203	8.8	0.6	5.1
Industries Qatar Qatari Investors Group Qatar Electricity and Water Aamal Gulf International Services	3.71	(0.03)	(5.90)	2,427	13.0	0.8	8.1
Qatar Electricity and Water Aamal Gulf International Services	13.12	0.54	0.31	79,376	15.2	2.1	4.7
Aamal Gulf International Services	1.47	(0.67)	(10.41)	1,830	11.8	0.6	10.2
Gulf International Services	15.76	0.38	(16.17)	17,336	11.7	1.2	3.2
	0.85	(0.12)	0.59	5,355	13.7	0.7	N/A
Mesajeed Petrochemical Holding	3.18	(1.49)	15.08	5,900	12.0	1.5	4.7
Trebareca Federicinical from the	1.64	0.37	(8.39)	20,578	23.1	1.3	3.3
Estithmar Holding	1.80	(1.91)	(14.13)	6,124	16.6	1.2	N/A
Qatar Aluminum Manufacturing	1.29	(1.08)	(8.21)	7,170	16.3	1.1	4.7
Industrials				147,300			
Qatar Insurance	2.12	(1.58)	(18.11)	6,927	11.2	1.1	4.7
QLM Life & Medical Insurance	2.09	(1.88)	(16.37)	732	10.2	1.2	6.0
Doha Insurance	2.49	(1.03)	4.35	1,247	6.9	1.0	7.0
Qatar General Insurance & Reinsurance	1.45		(1.70)	1,264	N/A	0.4	N/A
Al Khaleej Takaful Insurance	2.27	(2.57)	(23.43)	581	8.9	1.0	5.3
Qatar Islamic Insurance	8.28		(6.98)	1,242	7.9	2.3	6.0
Damaan Islamic Insurance Company	4.00	0.13	0.18	799	10.3	1.6	4.5
Insurance				12,792			
United Development	1.12	(0.09)	5.35	3,973	11.1	0.4	4.9
Barwa Real Estate	2.78		(3.80)	10,833	8.8	0.5	6.5
Ezdan Real Estate	0.92		6.88	24,323	211.8	0.7	N/A
Mazaya Qatar Real Estate Development	0.61	(1.61)	(15.63)	610	N/A	0.6	4.1
Real Estate		0.15	(2.75)	39,739			
Ooredoo	11.20		(1.75)	35,876	11.6	1.3	4.9
Vodafone Qatar	1.83	(2.14)	(4.09)	7,731	13.5	1.6	6.0
Telecoms Octor Nation (Mileles)	11.0-	(2.55)	15.10	43,607	10.0	0.0	
Qatar Navigation (Milaha)	11.20		15.46	12,725	12.6	0.8	3.3
Gulf Warehousing	3.55		13.19	208	10.4	0.9	3.1
Qatar Gas Transport (Nakilat)	4.31	1.41	22.44	23,879	14.8	2.0	3.2
Transportation Qatar Exchange				36,811 616,084			

Source: Bloomberg

Contacts

QNB Financial Services Co. W.L.L. Contact Center: (+974) 4476 6666 info@qnbfs.com.qa Doha, Qatar

Saugata Sarkar, CFA, CAIA Head of Research saugata.sarkar@qnbfs.com.qa

Shahan Keushgerian Senior Research Analyst shahan.keushgerian@qnbfs.com.qa

Phibion Makuwerere, CFA Senior Research Analyst phibion.makuwerere@onbfs.com.ga

Roy Thomas Senior Research Analyst roy.thomas@qnbfs.com.qa

Dana Saif Al Sowaidi Research Analyst dana.alsowaidi@qnbfs.com.qa

Disclaimer and Copyright Notice: This publication has been prepared by QNB Financial Services Co. W.L.L. ("QNBFS") a wholly-owned subsidiary of Qatar National Bank (Q.P.S.C.). QNB FS is regulated by the Qatar Financial Markets Authority and the Qatar Exchange. Qatar National Bank (Q.P.S.C.) is regulated by the Qatar Central Bank. This publication expresses the views and opinions of QNBFS at a given time only. It is not an offer, promotion or recommendation to buy or sell securities or other investments, nor is it intended to constitute legal, tax, accounting, or financial advice. QNBFS accepts no liability whatsoever for any direct or indirect losses arising from use of this report. Any investment decision should depend on the individual circumstances of the investor and be based on specifically engaged investment advice. We therefore strongly advise potential investors to seek independent professional advice before making any investment decision. Although the information in this report has been obtained from sources that QNBFS believes to be reliable, we have not independently verified such information and it may not be accurate or complete. QNBFS does not make any representations or warranties as to the accuracy and completeness of the information it may contain, and declines any liability in that respect. For reports dealing with Technical Analysis, expressed opinions and/or recommendations may be different or contrary to the opinions/recommendations of QNBFS Fundamental Research as a result of depending solely on the historical technical data (price and volume). QNBFS reserves the right to amend the views and opinions expressed in this publication at any time. It may also express viewpoints or make investment decisions that differ significantly from, or even contradict, the views and opinions included in this report. This report may not be reproduced in whole or in part without permission from QNBFS.