

# **Qatar Monthly Key Banking Indicators**

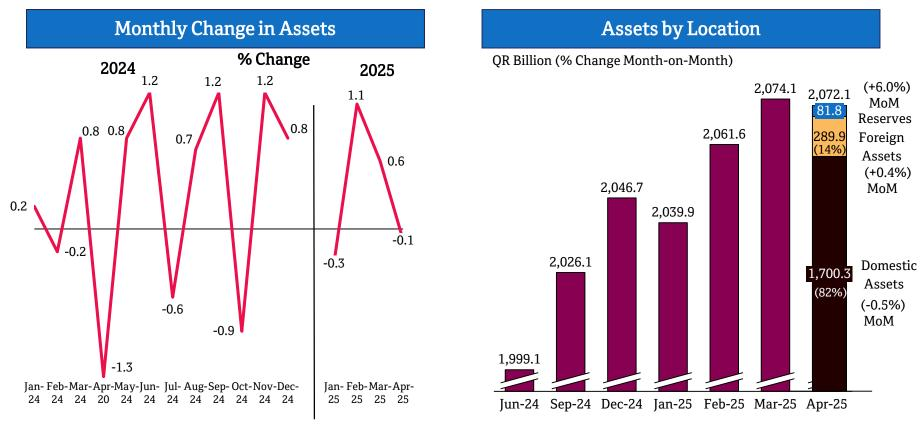
April 2025

### Contents

Commercial Banks Total Assets	3
Commercial Banks Credit Facilities	4
Commercial Banks Deposits	5
Net Interbank Position	6
Loans to Deposits Ratio	7
Loan Provisions to Gross Loans	8
Key Monthly Banking Sector Statistics	9

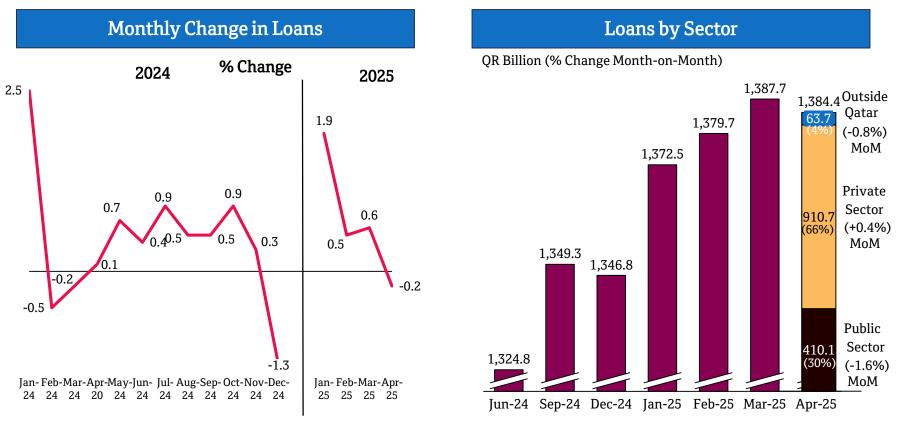


## **Commercial Banks Total Assets**



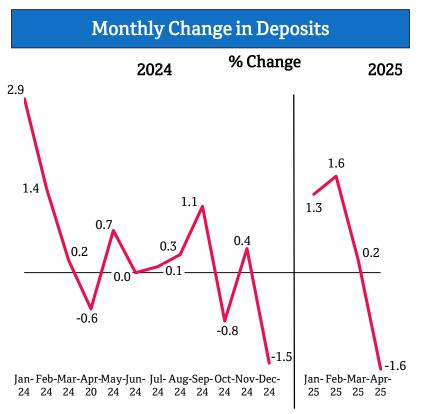
- Total Assets edged lower by 0.1% during April 2025 to QR2.072 trillion
- Total Assets slide in April 2025 was mainly due to a decline by 0.5% in Domestic Assets
- Total Assets moved up by 1.2% in 2025, compared to a growth of 3.9% in 2024. Assets grew by an average 5.7% over the past five years (2020-2024)
- Liquid Assets to Total Assets stood at 30.2% both in April and March 2025

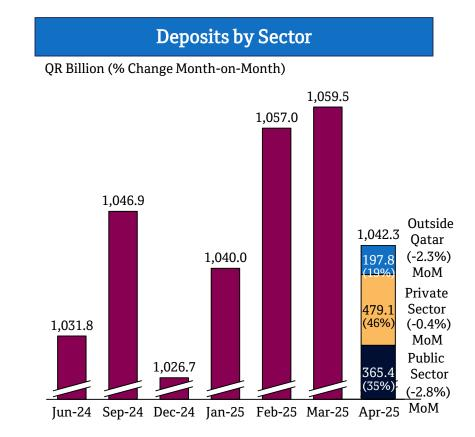
## **Commercial Banks Credit Facilities**



- Loans were marginally down by 0.2% during April 2025 to QR1,384.4bn
- Loans decrease in April 2025 was mainly due to a decline by 1.6% in Public Sector Loans
- Loans went up by 2.8% in 2025, compared to a growth of 4.6% in 2024. Loans grew by an average 5.4% over the past five years (2020-2024)
- Loan Provisions to Gross Loans edged up to 4.0% in April 2025, compared to 3.9% in March 2025

## **Commercial Banks Deposits**

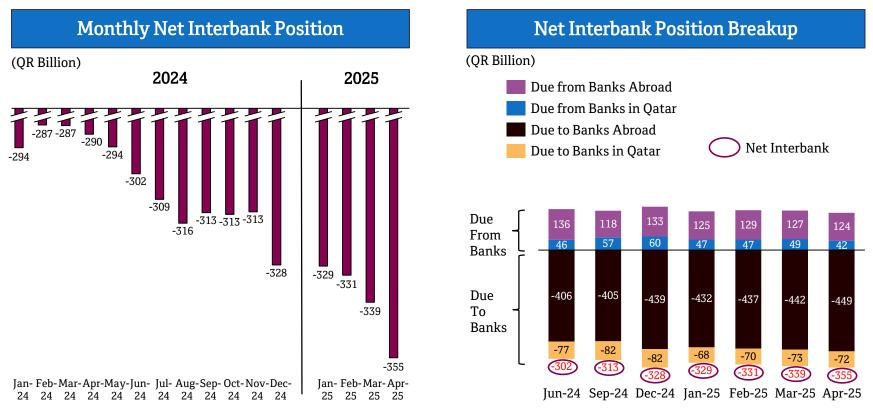




- Deposits declined by 1.6% during April 2025 to QR1,042.3bn
- Deposits drop in April 2025 was mainly due to a fall by 2.8% in Public Sector Deposits and a dip by 2.3% in Non-Resident Deposits
- Deposits went up 1.5% in 2025, compared to an increase by 4.1% in 2024. Deposits grew by an average 3.9% over the past five years (2020-2024)



### **Net Interbank Position**

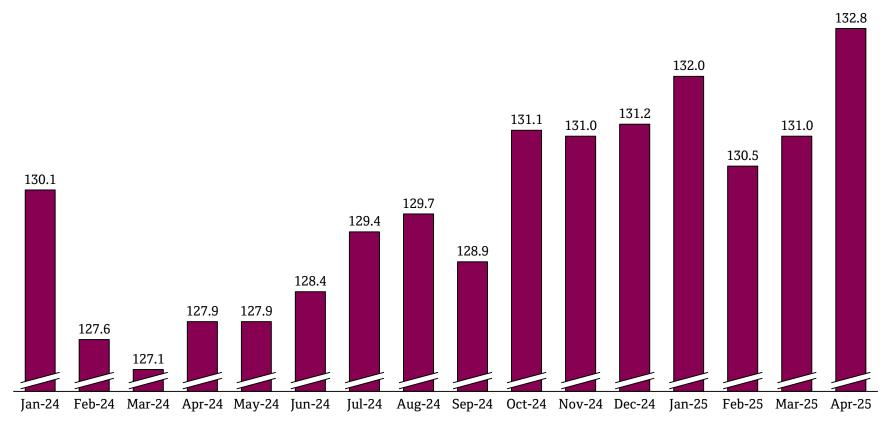


- The Net Interbank Position remained negative at QR355bn as at April 2025
- Due from Banks totaled QR165.6bn as at April 2025
- Due to Banks totaled QR521.0bn as at April 2025
- Due to Banks Abroad reached a high of QR449.3bn in April 2025

### Loans to Deposits Ratio

#### As at April 2025

(%)



• Loans to Deposits ratio moved up to 132.8% as at April 2025

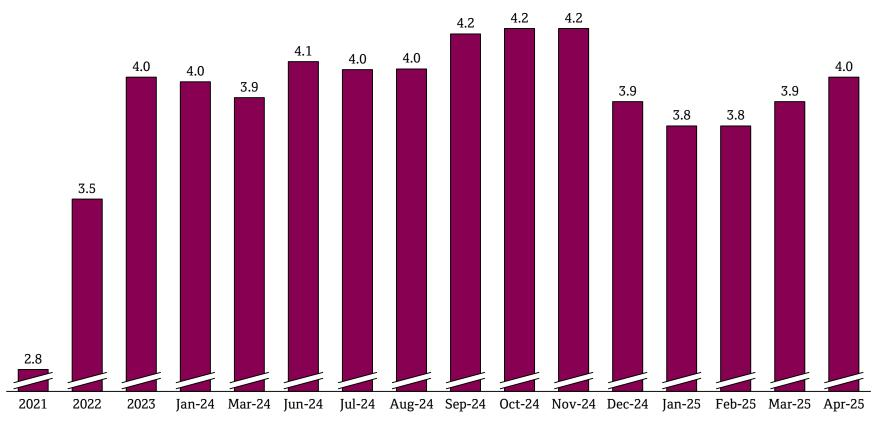
• Loans were marginally down by 0.2% in April 2025 to QR1,384.4bn, while Deposits declined by 1.6% in April 2025 to QR1,042.3bn



### Loan Provisions to Gross Loans

### As at April 2025

(%)



• Loan Provisions to Gross Loans moved up to 4.0% as at April 2025

• Loan Provisions have increased from 2.4% in 2020 to 4.0% in 2023 and stood at 4.0% as at April 2025 as Banks have been provisioning for Stage 2 and Stage 3 Loans mainly emanating from Contracting and Real Estate Sectors



## Key Monthly Banking Sector Statistics

### As at April 2025

(In QR mn)	Dec-23	Mar-24	Jun-24	Sep-24	Dec-24	Jan-25	Feb-25	Mar-25	Apr-25	Change MoM	Change 2025
Total Assets	1,969,348	1,986,190	1,999,115	2,026,097	2,046,724	2,039,866	2,061,560	2,074,137	2,072,057	-0.1%	1.2%
Total Credit (Loans)	1,287,935	1,310,140	1,324,814	1,349,325	1,346,752	1,372,454	1,379,730	1,387,734	1,384,394	-0.2%	2.8%
Total Deposits	985,984	1,031,034	1,031,817	1,046,901	1,026,740	1,040,001	1,056,976	1,059,546	1,042,281	-1.6%	1.5%
Loan to Deposit Ratio	131%	127%	128%	129%	131%	132%	131%	131%	133%		
Credit Facilities (Geographic)											
Total Domestic Credit	1,231,950	1,254,801	1,261,607	1,285,548	1,283,198	1,309,022	1,316,164	1,323,592	1,320,736	-0.2%	2.9%
Total International Credit	55,985	55,339	63,207	63,777	63,554	63,432	63,567	64,143	63,658	-0.8%	0.2%
Domestic Credit Facilities - Public Sector											
Government	106,159	113,859	110,979	115,256	110,002	124,666	130,123	134,977	129,450	-4.1%	17.7%
Government Institutions	239,331	247,438	250,630	255,400	257,858	263,599	263,632	263,939	264,188	0.1%	2.5%
Semi-Government Institutions	22,662	22,720	20,596	20,783	18,575	18,542	18,822	17,954	16,416	-8.6%	-11.6%
Total Domestic Public Sector Credit	368,152	384,018	382,205	391,439	386,435	406,807	412,577	416,870	410,054	-1.6%	6.1%
Domestic Credit Facilities - Private Sector											
General Trade	183,394	185,820	188,826	190,000	194,427	197,255	196,915	197,429	199,205	0.9%	2.5%
Industry	16,034	15,817	16,048	15,543	14,557	14,560	14,485	14,268	14,407	1.0%	-1.0%
Contractors	38,803	37,108	37,470	37,395	33,052	34,045	34,880	35,642	35,706	0.2%	8.0%
Real Estate	171,912	171,799	179,257	186,997	187,430	189,286	189,643	190,225	190,409	0.1%	1.6%
Consumption & Others	181,518	182,647	175,486	181,461	180,025	178,510	178,815	179,627	179,895	0.1%	-0.1%
Services	272,136	277,592	282,314	282,714	287,272	288,559	288,849	289,531	291,059	0.5%	1.3%
Total Domestic Private Sector Credit	863,798	870,783	879,402	894,110	896,763	902,215	903,587	906,722	910,682	0.4%	1.6%
Deposit Details (Geographic)											
Resident Deposits	806,932	841,051	834,832	847,588	826,700	837,325	855,517	857,093	844,496	-1.5%	2.2%
Non-resident Deposits	179,052	189,983	196,985	199,313	200,040	202,675	201,459	202,453	197,785	-2.3%	-1.1%
Deposits - Public Sector (Domestic)											
Government	97,003	112,952	116,226	123,369	121,780	121,052	130,713	133,884	121,754	-9.1%	0.0%
Government Institutions	192,611	208,359	205,035	208,380	189,818	187,310	196,241	199,199	199,497	0.1%	5.1%
Semi Government Institutions	53,019	48,336	45,651	46,304	45,404	52,336	46,580	42,950	44,183		-2.7%
Total Public Sector Deposit	342,634	369,647	366,912	378,052	357,002	360,698	373,534	376,033	365,435	-2.8%	2.4%
Deposits - Private Sector (Domestic)											
Personal	246,383	257,233	259,338	264,086	264,137	267,608	271,257	274,006	275,333	0.5%	4.2%
Companies & Institutions	217,915	214,171	208,583	205,450	205,562	209,019	210,726	207,053	203,728	-1.6%	-0.9%
Total Private Sector Deposit	464,298	471,404	467,920	469,536	469,699	476,627	481,983	481,060	479,061	-0.4%	2.0%

Source: QCB

#### Contacts

QNB Financial Services Co. W.L.L. Contact Center: (+974) 4476 6666 info@qnbfs.com.qa Doha, Qatar

Saugata Sarkar, CFA, CAIA Head of Research saugata.sarkar@qnbfs.com.qa

Shahan Keushgerian Senior Research Analyst shahan.keushgerian@qnbfs.com.qa

Phibion Makuwerere, CFA Senior Research Analyst phibion.makuwerere@qnbfs.com.qa

Roy Thomas Senior Research Analyst roy.thomas@qnbfs.com.qa

Dana Saif Al Sowaidi Research Analyst dana.alsowaidi@qnbfs.com.qa

#### gnbfs.com

**Disclaimer and Copyright Notice:** This publication has been prepared by QNB Financial Services Co. W.L.L. ("QNBFS") a wholly-owned subsidiary of Qatar National Bank (Q.P.S.C.). QNBFS is regulated by the Qatar Financial Markets Authority and the Qatar Exchange.

Qatar National Bank (Q.P.S.C.) is regulated by the Qatar Central Bank. This publication expresses the views and opinions of QNBFS at

a given time only. It is not an offer, promotion or recommendation to buy or sell securities or other investments, nor is it intended to constitute legal, tax, accounting, or financial advice. QNBFS accepts no liability whatsoever for any direct or indirect losses arising from use of this report. Any investment decision should depend on the individual circumstances of the investor and be based on specifically engaged investment advice. We therefore strongly advise potential investors to seek independent professional advice before making any investment decision. Although the information in this report has been obtained from sources that QNBFS believes to be reliable, we have not independently verified such information and it may not be accurate or complete. QNBFS does not make any representations or warranties as to the accuracy and completeness of the information it may contain, and declines any liability in that respect. For reports dealing with Technical Analysis, expressed opinions and/or recommendations may be different or contrary to the opinions/recommendations of QNBFS Fundamental Research as a result of depending solely on the historical technical data (price and volume). QNBFS reserves the right to amend the views and opinions expressed in this publication at any time. It may also express viewpoints or make investment decisions that differ significantly from, or even contradict, the views and opinions included in this report. This report may not be reproduced in whole or in part without permission from QNBFS.

COPYRIGHT: No part of this document may be reproduced without the explicit written permission of QNBFS.

